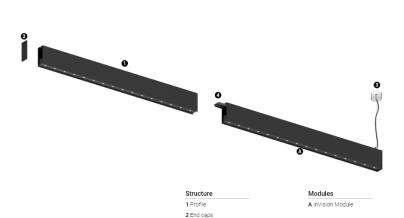
## O/M



3 Fitting accessories 4 Profile coupling

## inVision45 Made-to-measure

39W / 3720Im / 4000K / On/Off / Medium 31° / 900mm


64037

Design: O/M + Bartenbach GmbH inVision module with housing and perforated cover plate made of aluminium with textured-paint finish.

LED CRI>80 / >50.000h, L80/B10 / 2-step MacAdam Power supply included. IP20 | 230Vac | 50/60Hz



1000K	Light Source	Luminaire
Power	39W	45,9W
Flux	5100lm	3720lm
Efficiency	131lm/W	81lm/W
LOR	-	73%
UGR	-	<13



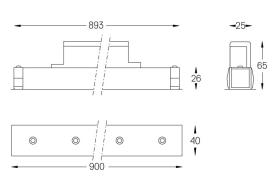
Beam angle Medium 31°

Application



Weight 0,6Kg

60°
 45*
30°
30° cd/kl



## Finishes

O .01 White / RAL 9010

● .02 Black / RAL 9005

Choose the length and layout of the system exactly as you want it, to model the right lighting functions for different tasks. For further information please contact: support@om-light.com

mm