


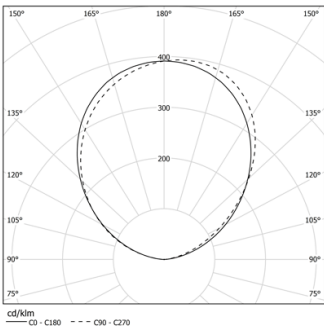


Design: Eduardo Souto de Moura
Indirect light wall lamp with a direct narrow light beam.
Aluminium body with electrostatic 100% polyester paint with textured-finish suitable for adverse climate conditions.
Anti-reflective acrylic diffuser.


LED CRI>80 / >50.000h, L80/B10
3-step MacAdam / power supply included.
IP22 | 230Vac | 50/60Hz



 4000K	Light Source	Luminaire
Power	20W	23,8W
Flux	2800lm	1900lm
Efficiency	144lm/W	80lm/W
LOR	-	68%
UGR	-	-



Beam angle
Diffuse

Application


Weight
1Kg



- Finishes
-  .01 White / RAL 9010
 -  .02 Black / RAL 9005
 -  .03 Grey / RAL 9006